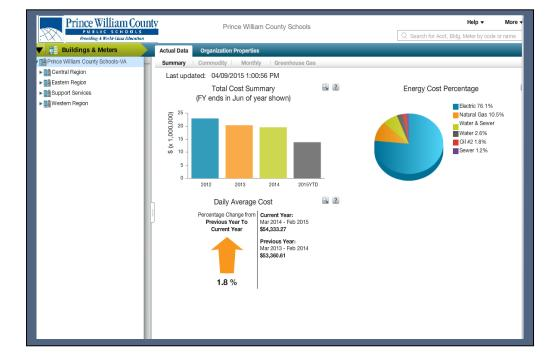
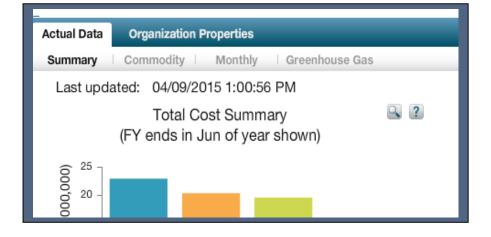


Login Screen (case sensitive): User Id- pwcs Password- p@sscode

Opening page displays division – wide performance since program start in 2012



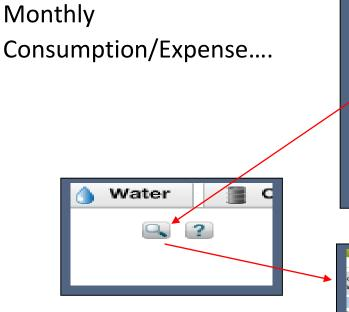


Information for specific commodities, monthly consumption/expenses or environmental impact may be gleaned from the tabs as shown

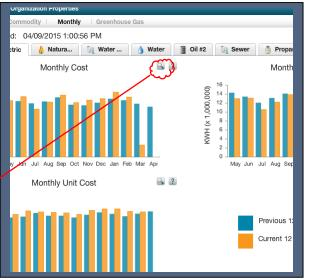




#### Commodity....

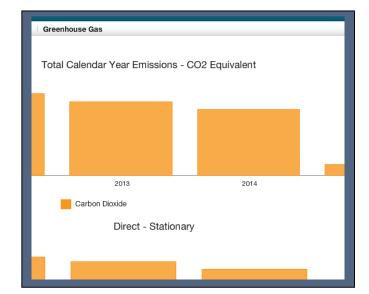


## Dig deeper into the data using the magnifying glass

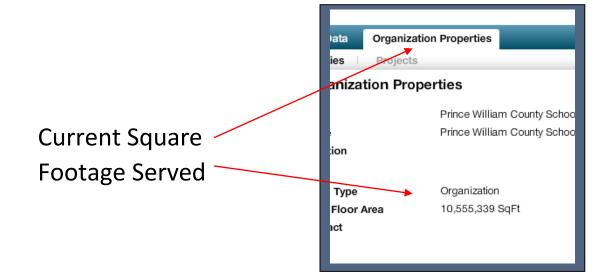


			Unart &	Data for Monthi	y Cost		
Chart	Data						
ocation: P	ince Willia	m County Schools-VA	(Prince William	County Schools-VA]			2
ime: 04/09	/2015 1:00	:56 PM	Commodity:	Electric		Created By:	Prince William County
	Mont	h		Prior (\$)		С	urrent 12 Months (
ay				1	,300,700.79		
m				1	,242,098.79		
d .				1	,191,126.05		
ıg				1	,233,688.89		
р				1	,324,161.26		
st				1	,159,508.05		
v				1	,147,349.99		
ec .				1	,206,496.23		
un .				1	,293,812.81		
b				1	,259,441.68		
ar				1	,184,610.97		

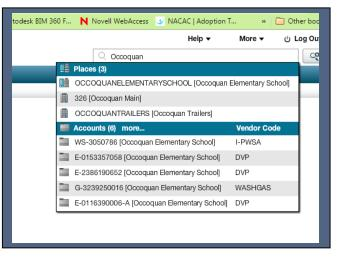




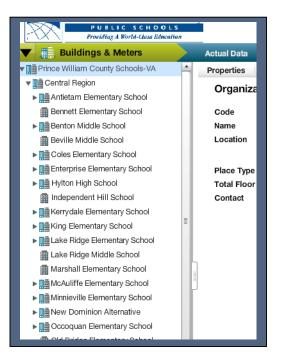
### Greenhouse Gas Impact....



Search by site name....





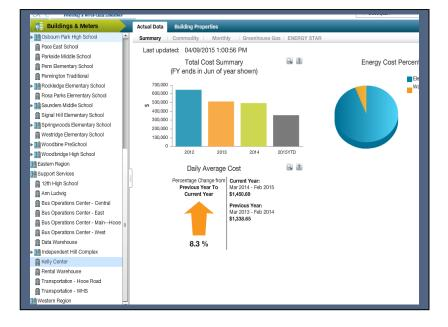


**Regions include East**,

Central, West and

**Support Services** 

# Or expand the region list to select a location



For assistance contact <u>energymanagement@pwcs.edu</u>

Very Respectfully,

Brian J Gorham, CEM, LEED O+M

Administrative Coordinator, Office of Facilities Services